

# Improving traffic safety for vulnerable road users: Safe System Approach

Honorable Tom Chapman 2022 Texas Traffic Safety Conference College Station, TX, July 27, 2022



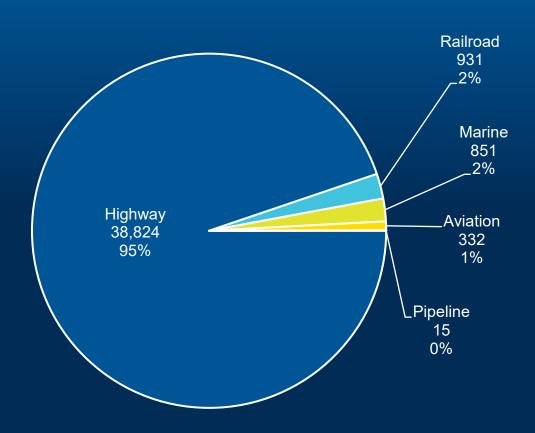


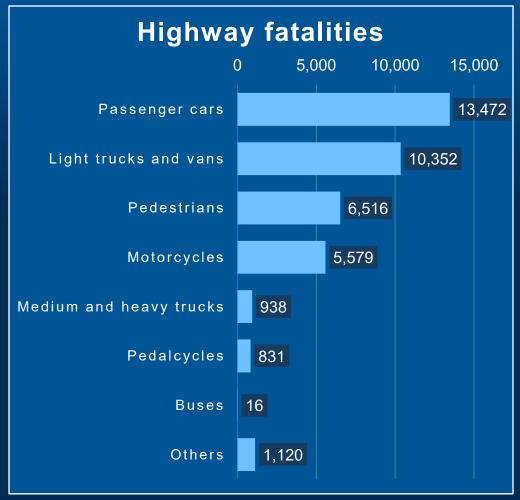




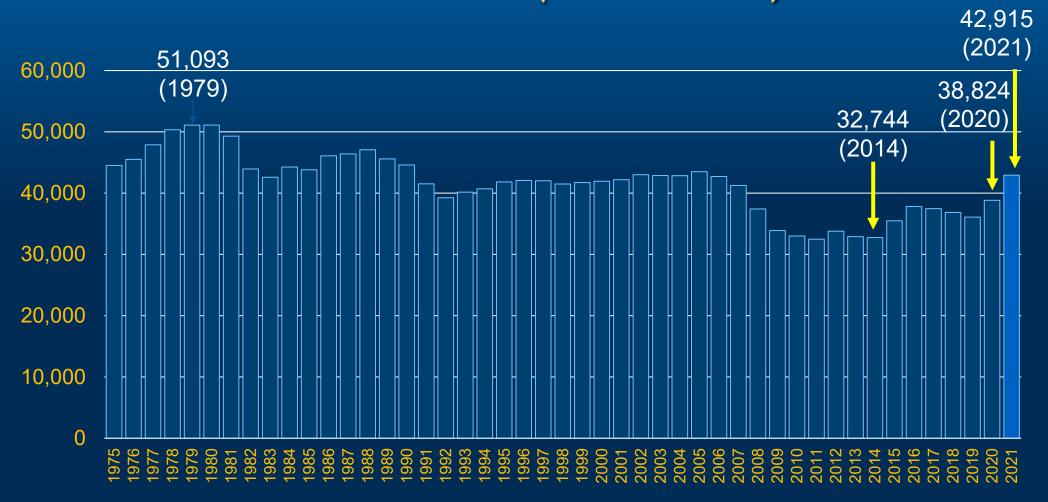


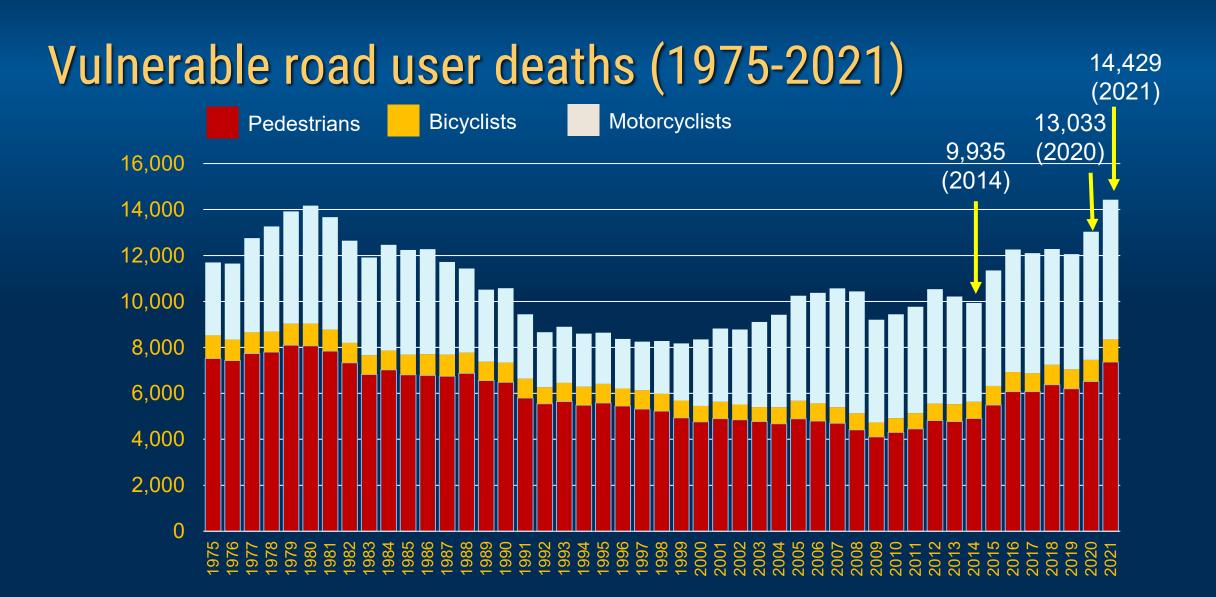
### US Transportation Fatalities in 2020 – by Mode





#### Motor vehicle crash deaths (1975-2021)







## MOST WANTED LIST OF TRANSPORTATION SAFETY IMPROVEMENTS

#### **AVIATION**

Require and Verify the Effectiveness of Safety Management Systems in all Revenue Passenger-Carrying Aviation Operations Install Crash-Resistant Recorders and Establish Flight Data Monitoring Programs

#### **HIGHWAY**

Implement a Comprehensive Strategy to Eliminate Speeding-Related Crashes
Protect Vulnerable Road Users through a Safe System Approach
Prevent Alcohol- and Other Drug-Impaired Driving
Require Collision-Avoidance and Connected-Vehicle Technologies on All Vehicles
Eliminate Distracted Driving

#### MARINE

Improve Passenger and Fishing Vessel Safety



#### RAILROAD, PIPELINE, AND HAZARDOUS MATERIALS

Improve Pipeline Leak Detection and Mitigation
Improve Rail Worker Safety

#### Most Wanted Highway Safety Improvement Items




Implement a Comprehensive Strategy to Eliminate Speeding-Related Crashes



Eliminate Distracted Driving



Prevent Alcohol- and Other Drug-Impaired Driving





#### Traditional approach to risk reduction

Risk = Crash involvement x injury severity

- Prevent crashes by changing individual human behavior
- Mitigate injury severity by increasing occupant protection
- Individual road user's responsibility
- Lacks holistic approach.

#### Safe system approach to risk reduction

Risk = Crash involvement x injury severity

- Focus on injury severity
- No death and serious injury is acceptable
- Prevent crashes by anticipating human mistakes
- Accommodate human vulnerabilities
- Shared responsibility in the road system

### Safe system principles

Death or serious injury is unacceptable

Humans make mistakes


Humans are vulnerable

Responsibility is shared

Safety is proactive

Redundancy is crucial

Key risk factors are identified and understood



# A vision for achieving zero roadway deaths by 2050


- Double down on what works
- Accelerate advanced technology
- Prioritize safety

#### Safe system elements




### NTSB's special studies in the 1970s

1971 1972



**Pedestrians** 



**Bicyclists** 

#### NTSB's special studies in the 2010s

2013 2017 2018 2018 2019 Reducing Speeding-Related Crashes Pedestrian Safety Select Risk Factors Associated with Bicyclist Safety on US Roadways: Crashes Involving Single-Unit Trucks that Resulted Involving Passenger Vehicles Causes of Motorcycle Crashes Crash Risks and Countermeasures in Injuries and Deaths NTSB/SS-17/01 PB2017-102341 NTSB/SS-13/01 PB2013-106637 **Single Unit Speeding Motorcyclists Bicyclists Pedestrians Trucks** 

https://www.ntsb.gov/safety/safety-studies/Pages/SafetyStudies.aspx

### NTSB Safe systems roundtable series (2021-2022)





#### NTSB .05 BAC Virtual Roundtable





## .05 BAC

Part 1:

Past, Present, and Future

Wednesday, July 20, 2022

2:00pm-4:00pm ET



Moderated by the Honorable Tom Chapman NTSB Board Member

Live on Zoom

#### Connect with NTSB



@NTSB

Contacts



@NTSBgov

Ivan Cheung, Senior Advisor



@NTSBgov

ivan.cheung@ntsb.gov



linkedin.com/company/NTSB/

Leah Walton, Transportation Safety Specialist



**Favorite Podcast Platform** 

<u>leah.walton@ntsb.gov</u>

