
Types of Railroad Trespasser Incidents





NTSB Forum

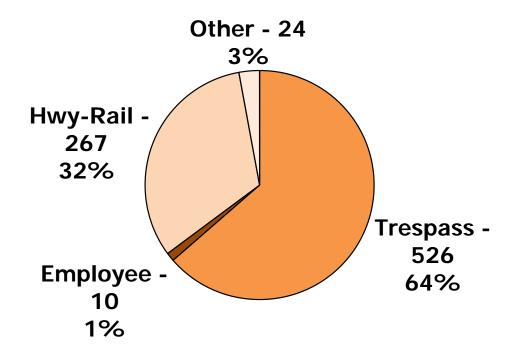
Trains & Trespassing: Ending Tragic Encounters March 24 – 25, 2015 Washington, DC





Federal Railroad Administration

Rail-Related Fatalities in 2014









of Transportation Federal Railroad Administration

Trespasser Fatalities & Injuries



Moving America Forward




Teenagers





FRA - Office of Safety 3/24/2015



Adults





FRA - Office of Safety 3/24/2015



Seniors





FRA - Office of Safety 3/24/2015



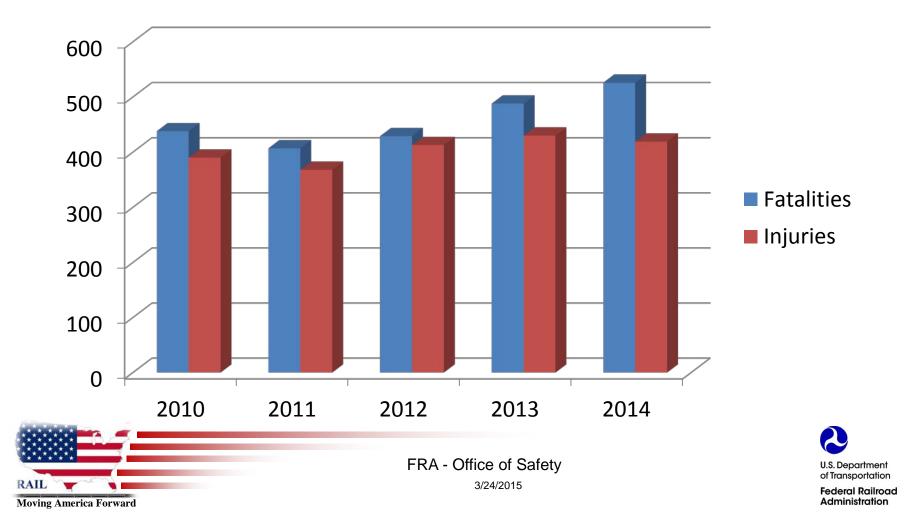
Dad and Child





FRA - Office of Safety 3/24/2015

Trespasser Fatalities & Injuries 2010 - 2014



2014 Top 10 – Trespassing Fatalities

- 1. CA 101
 6. PA 27

 2. TV 42
 7. NG 20
- 2. TX 42 7. NC 20
- 3. IL 35
- 4. NY 28
- 5. FL 27

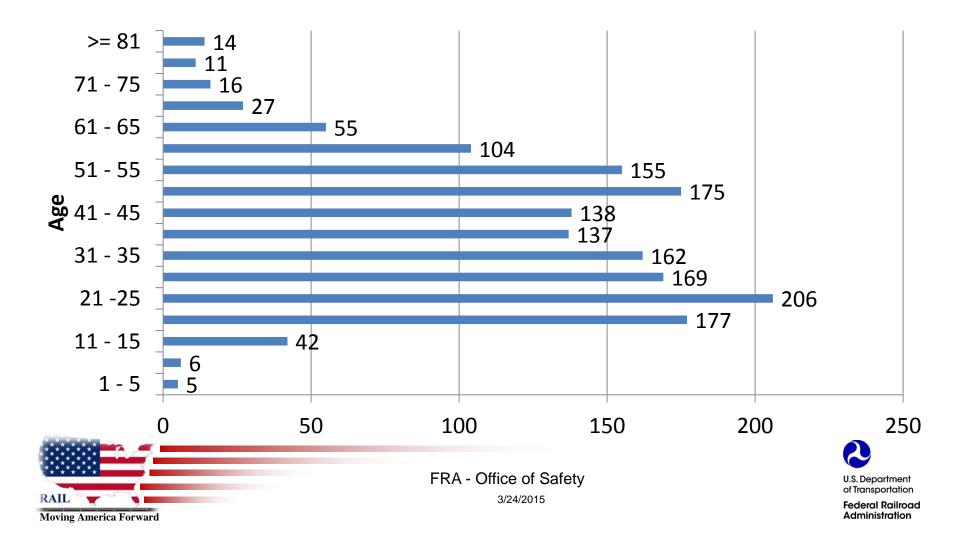
- 8. GA -18 9. IN - 10
- 10.OH 13





Federal Railroad Administration

Trespass Fatalities by Age 2011 – 2014



Trespasser Casualties Events 2011 - 2014

- 3,404 total events
- 2,542 were struck by on-track equipment
- 262 slipped, fell, stumbled





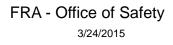
Trespasser Casualties: Physical Activity and Event 2011-2014

• 3,404 total events

RAIL

Moving America Forward

- 1015 Walking struck by equipment
- 388 Laying struck by equipment
- 244 Standing struck by equipment
- 203 Sitting struck by equipment
- 90 Running struck by equipment
- 83 Walking slipped, fell, stumbled





2014 Trespass Casualties By Location

- 945 total events
- 143 besides tracks
- 119 between tracks (e.g., double tracks)
- 529 on track
- 1 in tunnel
- 40 on bridge/trestle
- 113 other





Questions

Ron Ries <u>Ron.ries@dot.gov</u>

202-493-6285





RAIL–*Moving America Forward*

Visit us at: www.fra.dot.gov



Connect with us **USDOTFRA**

3/24/2015





of Transportation